

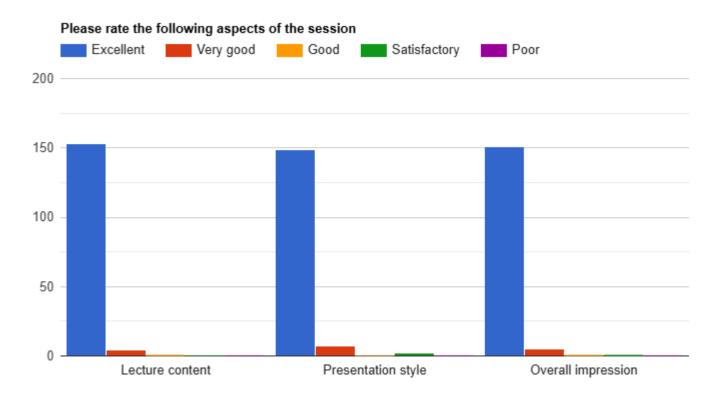
Summary Feedback

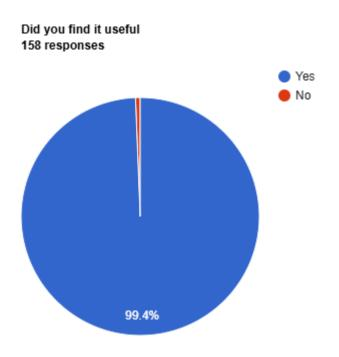
ST1 – ST4 Teaching Programme 2025

FRCR 2B Practice Viva (Session 96) - THE POT POURRI OF FRCR VIVA CASES - Top Tips, Differentials, "A to ZEE" & More! (Part 16) (3rd April 2025) Delivered By: (Sami Khan)

Summary Points:

- ST1-ST4 teaching programme 2025 FRCR 2B Practice Viva Session 96: 2.5 hours teaching time
- Total Attendees: 386 from 32 Countries (Australia, Argentina, Australia, Bangladesh, Botswana, Dominica, Egypt, Ghana, Hong Kong, India, Indonesia, Iran, Iraq, Jordan, Kenya, Kuwait, Libya, Malaysia, Nigeria, Norway, Oman, Pakistan, Saudi Arabia, South Africa, Sri Lanka, Sudan, Switzerland, Türkiye, UAE, UK, Yemen, Zimbabwe).
- Total feedback received from 158 participants



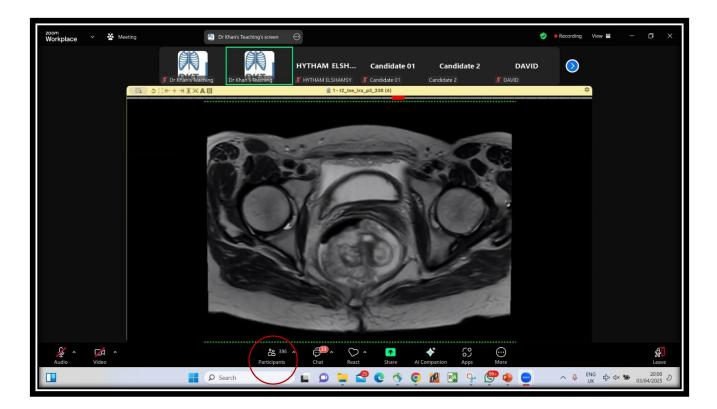


Testimonials

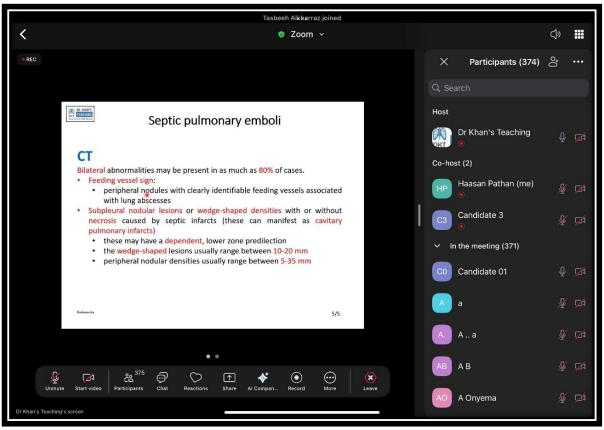
- I am post FRCR and still find these sessions incredibly useful for my learning. The Pot Pourri cases by Dr Khan brings so many great pathology! As always Dr Khan is genuinely one of the best teachers around! Thank you sir! (UK).
- Great lecture with invaluable insights and points by Dr. Khan A true mentor (Pakistan).
- Always waiting for your sessions sir, thank you so much (Egypt).
- Excellent explanation on subtle findings that could be missed easily demonstrated with tips on how to not miss them (Zimbabwe).
- I liked when he taught how to approach a case and relate pathology with radiology (Saudi Arabia).
- Best teaching ever (Sudan).
- The detailed discussion right from clinical history, details of the findings and search for any extra findings was really helpful (Pakistan).
- The different images and ability of candidates to scroll was amazing. Also candidates being given a chance to present (Botswana).
- As usual very helpful teaching session, with emphasis on practical day to day cases. Thank you sir (India).
- Excellent session by Dr. Sami Khan! Thanks a million (Pakistan).
- The teaching after every case and emphasis on important points is very helpful (Pakistan).
- Grateful to DKT forum for such efforts and providing us with this opportunity to learn (Pakistan).
- Brilliant (UAE).
- Very interesting lecture (UK).
- Every word, every case is valuable (Pakistan).
- Very informative and intersting (Saudi Arabia).
- Very good exam cases (South Africa).

- Excellent session (Nigeria).
- Very illuminating (Nigeria).
- Excellent, Awesome Teacher Dr. Sami Khan! May Allah grant him the best! (Pakistan).
- Wow (Egypt).
- Amazing session (Pakistan).
- Very impactful session (Nigeria).
- Excellent session (Pakistan).
- Great staff (Zimbabwe).
- Excellent lecture (UK).
- Very nice session. Thank you (Kuwait).
- Excellent cases, thank you very much (UK).
- Excellent revision of many important diseases (Pakistan).
- Excellent, Dr Khan. May Allah bless you and your team for doing this for free (UK).
- Brilliant session (Iraq).
- Superb session (India).
- Brilliant teacher, God bless Dr. Khan (Sudan).
- Very good session. Keep it up (Pakistan).
- It was perfect (UAE).
- Its nice (Yemen).
- All aspects were useful (Switzerland).
- I liked the variety of cases (UK).
- Exam cases were great (Pakistan).
- Excellent teaching style and cases (Pakistan).
- Presentation style was amazing (UK).
- Discussion was very useful (Iraq).
- Good & tolerant teacher (Pakistan).
- I liked learning from these rare cases (Pakistan).
- It was perfect (UAE).
- Differential diagnosis of the cases were very useful (UK).
- Everything is perfect (Pakistan).
- Great practical points in discussion (Oman).
- All of it was very useful & highly valuable (Egypt).
- Practical and pertinent to my practice (UAE).
- The case with sub dural hemorrhage was the best (UK).
- Thanks to the DKT team for arranging another excellent session (Pakistan).
- Excellent discussion (Jordan).
- Excellent session (UK).
- Very good cases and teaching (India).
- I liked the variety of cases (Malaysia).
- All aspects were useful (Pakistan).
- Nice cases (Zimbabwe).
- Very good cases and teaching (UK).
- The variety and approach of each case was great (Kuwait).
- I liked the explanation by moderator (UK).

- Extremely good cases and teaching (UAE).
- Satisfaction of search was well taught (Kenya).
- I liked the cases and discussions (Egypt).
- The cases were intresting and well explained (Nigeria).
- It's all useful (UAE).
- Very thorough with good learning cases (UK).
- Excellent pot pouri cases (Saudi Arabia).
- Great cases (Libya).
- Excellent explanations and sources provided (South Africa).
- Very interesting cases and very good teacher (UK).
- I liked repeated discussion with use of pointer and different cases (Pakistan).
- Excellent cases (Pakistan).
- Amazing content and delivery (UK).
- Mixed modality and different body systems (South Africa).
- The cases were amazing and I liked sir's feedback (India).
- All of the talk was useful (Pakistan).
- I liked the different array of very interesting cases (Nigeria).
- Excellent discussion of cases on all modalities (Pakistan).
- Some learning points were new especially fish bone (Pakistan).
- I liked the explanations and the cases (India).
- Nice cases, I liked the way of presentations and approach (Iraq).
- Great teaching cases (Iraq).







======XX======XX==========